Extra heavy-duty hospital grade tamper resistant duplex receptacles

Project Name:	Prepared By:
Project Number:	Date:
Catalog Number:	Type:







Description

2-Pole, 3-Wire Grounding 15A 125V/AC; 20A 125V/AC NEMA 5-15, 5-20





5-15R

Design features

- Exclusive screw terminal guards provide fast, easy insulation from conductive surfaces
- Exclusive 5-leaf brass nickel plated line contacts provide consistent performance and superior plug resistance
- Rigid, glass reinforced nylon base lends ultimate strength and superior high heat resistance in contact carrier
- 0.05" (1.27mm) solid brass mounting strap with non-riveted, integral one-piece grounding system for highest durability – assures superior ground integrity and corrosion resistance under heaviest use
- · High impact- and chemical-resistant nylon face
- All terminal and mounting screws are plated, triple combination (Slot/Phillips/Robertson) head for superior corrosion resistance and maximum flexibility
- Long, broad mounting strap helps reach large panel cutouts for code compliance
- Automatic grounding system eliminates need for bonding jumper in grounded metal enclosure, provides redundant measure of ground continuity where jumper used
- Tamper resistant receptacles provide compliance with 2017 and 2020 NEC® Article 406.12 which states that all 15A and 20A, 125V/AC receptacles installed in dwelling units must be tamper resistant.
- "TR" designation provides visual identification
- Black tamper resistant shutters create a seamless look

Table 1. Extra heavy-duty, hospital grade, TR receptacles, back & side wire

Catalog No.	Description	Amps	Volts	Color Suffix
□ AHTR8200	NEMA 5-15R Extra heavy-duty tamper resistant duplex receptacle, back & side wire	15	125	B, GY, RD, V, W
☐ AHTR8300	NEMA 5-20R Extra heavy-duty tamper resistant duplex receptacle, back & side wire	20	125	B, BK, GY, LA, RD, V, W
□ TR8262	NEMA 5-15R Extra heavy-duty tamper resistant decorator duplex receptacle, back & side wire	15	125	GY, RD, V, W
☐ TR8362	NEMA 5-20R Extra heavy-duty tamper resistant decorator duplex receptacle, back & side wire	20	125	B, BK, GY, RD, V, W

	Project Name:	Prepared By:		
ł	Project Number:	Date:		
	Catalog Number:	Type:		

Applications

Arrow Hart's feature-rich line of tamper resistant hospital grade receptacles have been designed to meet and exceed the demanding requirements of UL498 and Federal Specification WC-596 to provide a consistent means of connectivity where downtime can be crucial. Features include high-impact and chemical-resistant nylon faces to withstand abuse and maintain structural integrity plus durable contact designs for long life blade retention. The entire line of hospital grade receptacles fulfill the requirements for long-term reliability, low maintenance and assured performance.

Table 2. Specifications

Catalog No.	AHTR8200, AHTR8300, TR8262, TR8362 Series	
evice Type Extra heavy-duty, hospital grade TR duplex and decorator duplex receptac		
Wiring Type	Back & side wire	
Testing & Code Compliance	 cULus Listed to UL 498, file no. E15058 UL verified to Federal Spec. WC-596 cULus certified C22.2, no. 42 NOM certified 	
Environmental Specifications	Flammability: Meets UL 94 requirements; V2 rated Temperature Rating: -20°C to 70°C (-4°F to 158°F)	
Electrical Specifications	Dielectric Voltage: Withstands 2000V per UL 498 Current Interrupting: Yes, at full-rated current Temperature Rise: Max. 30°C (86°F) after 250 cycles of overload @ 200% of rated current (DC)	
Mechanical Specifications	Terminal Accommodation: #14 - 10 AWG Voltage Ratings: Permanently marked on device	

Table 3. Materials

Catalog No.	AHTR8200, AHTR8300, TR8262, TR8362 Series
Face	Nylon
Base	Glass-filled nylon
Strap	0.05" thick solid brass, nickel plated
Auto Ground	Brass clip
Line Contacts	0.031" thick 5-leaf, high-performance brass
Ground Contact	Integral
Terminal Screws	#8-32 brass, neutral screw nickle plated
Ground Screw	#8-32 steel, zinc plated (green)
Screw Terminal Guards	PVC hinged doors

Table 4. Color Ordering Information

For ordering devices, include Cat. No. followed by the color code: B (Brown), BK (Black), GY (Gray), LA (Light Almond), RD (Red), V (Ivory), W (White)



Project Name:	Prepared By:
Project Number:	Date:
Catalog Number:	Type:

Product Dimensions

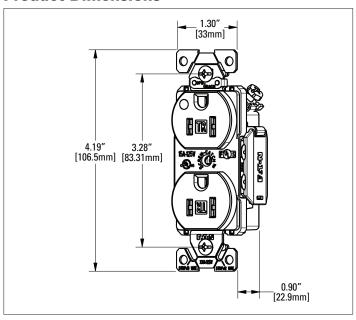


Figure 1. AHTR8200 Line Art with Dimensions

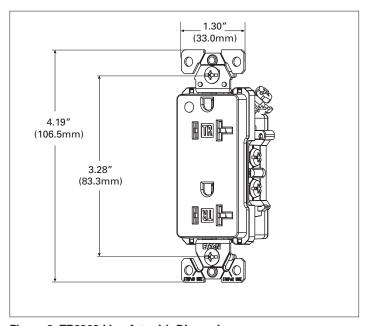


Figure 3. TR8362 Line Art with Dimensions

Electrical Sector 203 Cooper Circle Peachtree City, GA 30269 United States Eaton.com Eaton.com/arrowhart

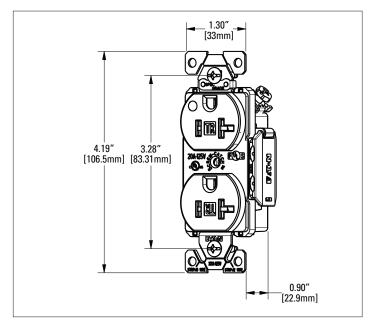


Figure 2. AHTR8300 Line Art with Dimensions

Certifications & Compliances

Catalog No.	¢(ŲL)us	F (l) S	NOM 426	(
AHTR8200	•	•	•	•
AHTR8300	•	•	•	•
TR8262	•	•	•	•
TR8362	•	•	•	•

KEY: [€] us cULus F S Fed Spec HOM W ROHS

Parts are manufactured and designed in accordance with article 4 of the European Union's RoHS2 directive 2011/65/EU

Compliances, specifications and availability are subject to change without notice.

Electrical Sector Canada Operations 5925 McLaughlin Road Mississauga, Ontario, L5R 1B8 Canada EatonCanada.ca Eaton.com/arrowhart Electrical Sector Mexico Operations Carr. Tialnepantla -Cuautitlan Km 17.8 s/n Col. Villa Jardin esq. Cerrada 8 de Mayo Cuautitlan, Mexico CP 54800 Mexico Eaton.mx Eaton.com/arrowhart



Eaton.com