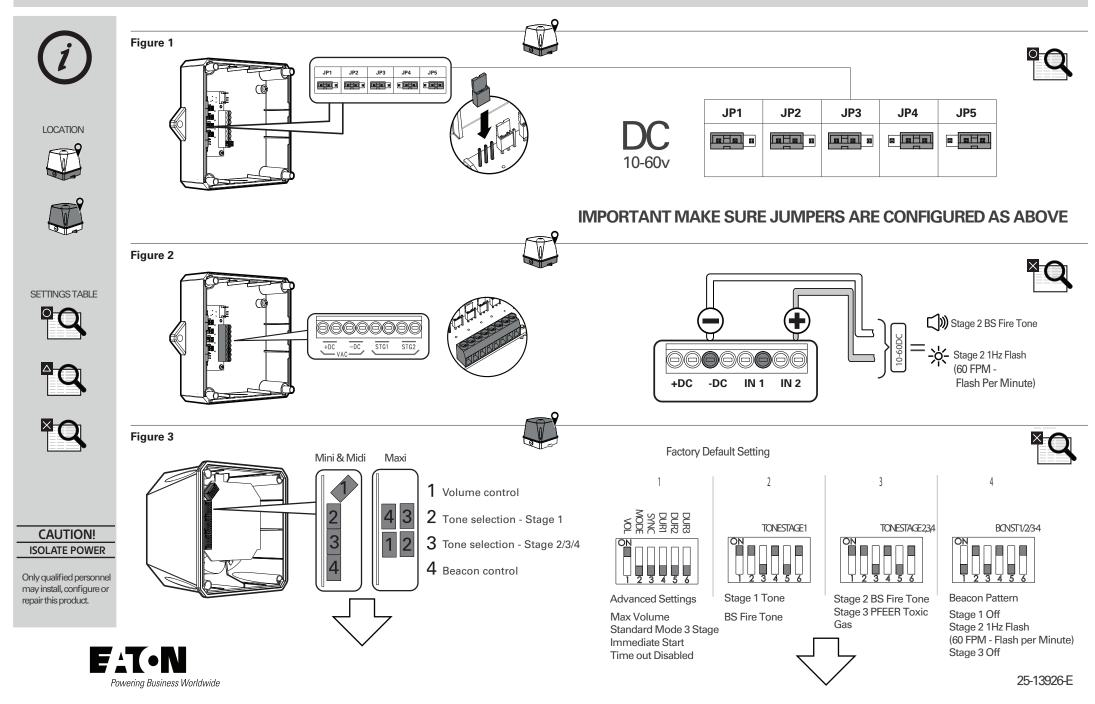
# Quick install guide X10 DC 10-60v DC / 10-30v AC



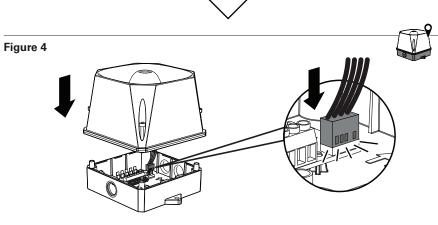
# Quick install guide X10 DC 10-60v DC / 10-30v AC





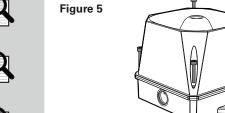


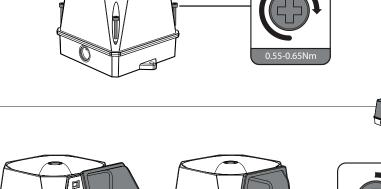




SETTINGS TABLE







ISOLATE POWER Only qualified personnel may install, configure

or repair this product.

CAUTION!





Default settings	
SDR TONE	Stage 1 BS Fire Tone
	Stage 2 BS Fire Tone
	Stage 3 PFEER Toxic Gas
BEACON	Stage 1 Off
DERCON	Stage 2 1Hz Flash
	(60FPM - Flash Per Minute)
	Stage 3 Off
SPL	Max
Stage Polarit	ty + Supply

## Manual:

For more information on how to further adjust and setup the Eaton X10 please refer to the manual:

www.eaton.com/manuals/x10

### Contact:

Technical support

Tel: +44 (0) 1633 628500 Email: FireCustomerService@eaton.com

#### Eaton Electrical Products Llantarnam Park,

Cwmbran NP44 3AW, United Kingdom

0.35-0.40Nm

© 2017 Eaton All Rights Reserved Printed in XXX June 2017 Eaton is a registered trademark.

All other trademarks are property of their respective owners.