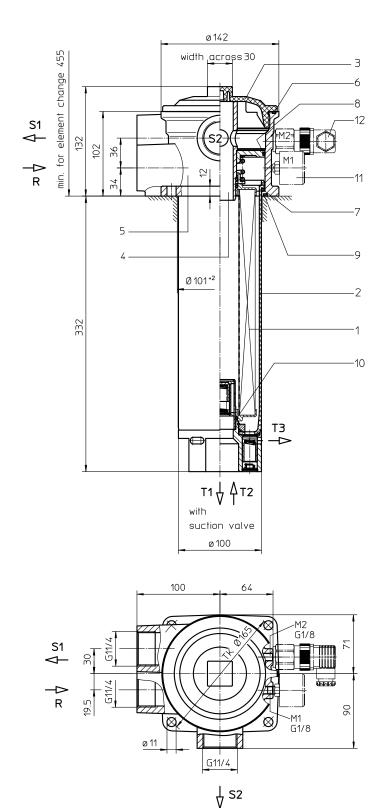
# Series TRS 226 DN32 PN10





Dimensions: mm

Designs and performance values are subject to change.



# Return Line Filter Series TRS 226 DN32 PN10

# **Description:**

Return-line filters in the TRS 226 series are suitable for a working pressure up to 10 bar. Pressure peaks will be absorbed by a sufficient margin of safety.

TRS series are tank-top mounted in-line filters. In addition to the return-line connection, they have a suction connection on the clean-side. This suction connection has a preload pressure (fitting pressure) of  $\geq 0.5$  bar.

This combination, return-line and suction filter, is for hydraulic circuits which are equipped with a minimum 2 feed pumps (2 hydraulic circuits). The preload suction connection is for the full volume flow filtration of the pump with the smaller volume flow.

The operating status in general wherein the preload pressure and the full stream filtration are effecting the  $Q_{\rm R}$  (return-line flow)  $>Q_{\rm S}$  ( sum of the suction flows at S1 and S2). When the operating status is  $Q_{\rm R}$  =  $Q_{\rm S}$  no preload pressure is effective.

For circuits wherein the operating status  $Q_R < Q_S$  appears for a short time, the suction valve operates and as a result a feeding out of the vessel is possible without preload pressure and without filter effect.

The filter element consists of star-shaped, pleated filter material, which is supported on the inside by a perforated core tube and is bonded to the end caps with a high-quality adhesive. The flow direction is from outside to inside.

For cleaning the stainless steel mesh element (see special leaflets 21070-4 and 39448-4) or changing the filter element, remove the cover and take out the element. The mesh elements are not guaranteed to maintain 100% performance after cleaning.

Filters finer than 40  $\mu m$  use the disposable elements made of paper or microglass. Filter elements as fine as 5  $\mu m(c)$  are available; finer filter elements on request.

Eaton filter elements are known as stable elements which have excellent filtration capabilities and a high dirt retaining capacity, therefore having a long service life. Due to its practical design, the return-line filter is easy to service.

Eaton filter can be used for petroleum-based fluids, HW emulsions, water glycols, most synthetic fluids and lubrication fluids. Consult factory for specific fluid applications.

When changing the filter element, a detachable connection between the filter head and the filter bowl prevents dirty oil from flowing into the tank.

## 1. Type index:

1.1. Complete filter: (ordering example) TRS. 226. 10VG. 10. B. P. -. G. 6. -. 1 2 3 4 5 6 7 8 9 10 S2,5. Z. O. E2 11 | 12 | 13 | 14 1 series: TRS = tank-mounted return-line filter with suction connection 2 nominal size: 226 3 filter-material: 80G, 40G, 25G stainless steel wire mesh 25VG, 16VG, 10VG, 6VG, 3VG microglass 10P paper 4 | filter element collapse rating:  $10 = \Delta p 10 bar$ 5 filter element design: = both sides open 6 sealing material: = Nitrile (NBR) = Viton (FPM) 7 filter element specification: = standard 8 process connection: = thread connection according to DIN 3852, T2 9 process connection size: 6  $= G1\frac{1}{4}$ 10 filter housing specification: = standard 11 internal valve: S2,5 = with by-pass valve  $\Delta p$  2,5 bar 12 suction valve: Z = with suction valve 13 | clogging indicator at M1: = without = visual, see sheet-no. 1616 E1 = pressure switch, see sheet-no. 1616

E1 = pressure switch, see sheet-no. 1616 E2 = pressure switch, see sheet-no. 1616 E5 = pressure switch, see sheet-no. 1616

14 preload pressure indicator at M2:

= withoutO1 = visual, s

= visual, see sheet-no. 1616

E2 = pressure switch, see sheet-no. 1616

To add an indicator to your filter, use the corresponding indicator data sheet to find the indicator details and add them to the filter assembly model code.

# 1.2. Filter element: (ordering example)

	01	IRS.	225.	10VG.	10.	В.	Ρ.	-
L		1	2	3	4	5	6	7
1		series	s:		-			•
		01RS	= re	turn-line s	uction	filter	elem	ıent
2		nomi	nal size	: 225				

3 - 7 | see type index-complete filter

#### **Technical data:**

design temperature: -10°C to +100°C operating temperature: -10°C to +80°C

operating medium mineral oil, other media on request

max. operating pressure:

opening pressure by-pass valve:

opening pressure preload valve:

opening pressure suction valve:

0,5 bar

0,05 bar

line adapter: thread G 1 1/4 according to DIN 3852, T2

housing material: Al-casting, glass fibre reinforced polyamide (screw plug, filter bowl)

sealing material: Nitrile (NBR) or Viton (FPM), other materials on request

installation position: vertica volume tank: 2.8 I

Classified under the Pressure Equipment Directive 2014/68/EU for mineral oil (fluid group 2), Article 4, Para. 3. Classified under ATEX Directive 2014/34/EU according to specific application (see questionnaire sheet-no. 34279-4).

# Pressure drop flow curves:

#### Filter calculation/sizing

The pressure drop of the assembly at a given flow rate Q is the sum of the housing  $\Delta p$  and the element  $\Delta p$  and is calculated as follows:

 $\Delta p$  assembly =  $\Delta p$  housing +  $\Delta p$  element  $\Delta p$  housing = (see  $\Delta p = f(Q)$  - characteristics)

$$\Delta p_{element} \; (mbar) = Q \; \left(\frac{l}{min}\right) \; x \; \; \frac{MSK}{10} \left(\frac{mbar}{l/min}\right) \; x \; v \left(\frac{mm^2}{s}\right) \; \; x \; \; \frac{\rho}{0.876} \left(\frac{kg}{dm^3}\right)$$

For ease of calculation our Filter Selection tool is available online at <a href="www.eatonpowersource.com/calculators/filtration/">www.eatonpowersource.com/calculators/filtration/</a>

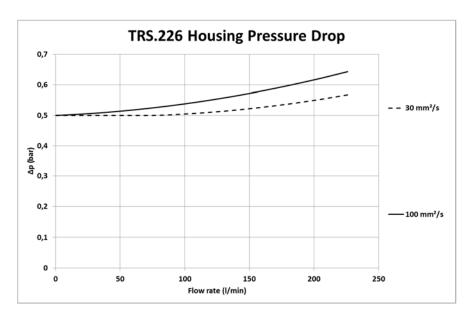
#### Material gradient coefficients (MSK) for filter elements

The material gradient coefficients in mbar/(l/min) apply to mineral oil (HLP) with a density of 0,876 kg/dm³ and a kinematic viscosity of 30 mm²/s (139 SUS). The pressure drop changes proportionally to the change in kinematic viscosity and density.

TRS	VG			G			P		
	3VG	6VG	10VG	16VG	25VG	25G	40G	80G	10P
226	0,760	0,528	0,338	0,294	0,201	0,0171	0,0159	0,0109	0,149

### $\Delta p = f(Q) - characteristics according to ISO 3968$

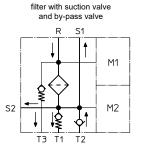
The pressure drop characteristics apply to mineral oil (HLP) with a density of 0,876 kg/dm³. The pressure drop changes proportionally to the density.



# Symbols:

clogging indicator O/E1/E5/E2 at M1

preload pressure indicator O1/E2 at M2







electric contact breaker E5

electric contact maker/breaker E2



electric contact maker/breaker











visual



# Spare parts:

item	qty.	designation	dimension	article-no.		
1	1	filter element	01RS.225			
2	1	filter bowl with valve combination				
3	1	screw plug	M 120 x 3	313649		
4	1	centering pivot				
5	1	filter head				
6	1	O-ring	128 x 3	304602 (NBR)	308140 (FPM)	
7	1	O-ring	98 x 4	301914 (NBR)	304765 (FPM)	
8	1	O-ring	96 x 3	305292 (NBR)	305297 (FPM)	
9	1	O-ring	104,37 x 3,53	304339 (NBR)	304390 (FPM)	
10	2	O-ring	38 x 4	321784 (NBR)	322828 (FPM)	
11	1	clogging indicator at M1	O, E1, E5 or E2	see sheet-no. 1616		
12	1	preload pressure indicator at M2	O1 or E2	see sheet-no. 1616		

# Test methods:

Filter elements are tested according to the following ISO standards:

ISO 2941 Verification of collapse/burst resistance ISO 2942 Verification of fabrication integrity

ISO 2943 Verification of material compatibility with fluids

ISO 3723 Method for end load test

ISO 3724 Verification of flow fatigue characteristics

ISO 3968 Evaluation of pressure drop versus flow characteristics ISO 16889 Multi-pass method for evaluating filtration performance

#### North America

44 Apple Street Tinton Falls, NJ 07724 Toll Free: 800 656-3344 (North America only) Tel: +1 732 212-4700

#### Europe/Africa/Middle East

Auf der Heide 2 53947 Nettersheim, Germany Tel: +49 2486 809-0

Friedensstraße 41 68804 Altlußheim, Germany Tel: +49 6205 2094-0

An den Nahewiesen 24 55450 Langenlonsheim, Germany Tel: +49 6704 204-0

#### China

No. 3, Lane 280, Linhong Road Changning District, 200335 Shanghai, P.R. China Tel: +86 21 5200-0099

#### Singapore

100G Pasir Panjang Road #07-08 Singapore 118523 Tel: +65 6825-1668

#### Brazi

Rua Clark, 2061 - Macuco 13279-400 - Valinhos, Brazil Tel: +55 11 3616-8400



© 2019 Eaton. All rights reserved. All trademarks and registered trademarks are the property of their respective owners. All information and recommendations appearing in this brochure concerning the use of products described herein are based on tests believed to be reliable. However, it is the user's responsibility to determine the suitability for his own use of such products. Since the actual use by others is beyond our control, no guarantee, expressed or implied, is made by Eaton as to the effects of such use or the results to be obtained. Eaton assumes no liability arising out of the use by others of such products. Nor is the information herein to be construed as absolutely complete, since additional information may be necessary or desirable when particular or exceptional conditions or circumstances exist or because of applicable laws or government regulations.

