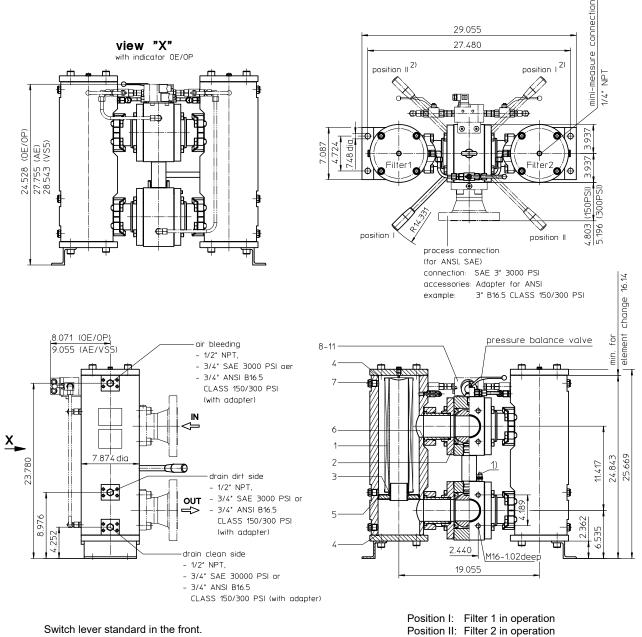
Series EDA 633 NPS 3" CLASS 150-300 PSI

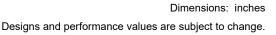


2) On request

Powering Business Worldwide

- The switch lever can be moved to backside of the changeover valve, opposite to the inlet and outlet. Please specify this configuration on the order.
- 1) Connection for the potential equalization, only for application in the explosive area.





Pressure Filter, changeover Series EDA 633 NPS 3" CLASS 150-300 PSI

Description:

Stainless steel-pressure filter series EDA 633 have a working pressure up to 580 PSI. Pressure peaks can be absorbed with a sufficient safety margin.

A changeover ball valve between the two filter housings makes it possible to switch from the dirty filter side to the clean filter side without interrupting operation.

The filter element consists of star-shaped, pleated filter material which is supported on the inside by a perforated core tube and is bonded to the end caps with a highquality adhesive. The flow direction is from outside to inside.

For cleaning the mesh element or changing the filter element, remove the cover and take out the element. The mesh elements are not guaranteed to maintain 100% performance after cleaning.

For filtration finer than 40 μ m use disposable elements made of microglass. Filter elements as fine as 5 μ m(c) are available; finer filter elements are available upon request.

Eaton filter elements are known for a high intrinsic stability and an excellent filtration capability, a high dirt-retaining capacity and a long service life.

Eaton filter elements are suitable for all petroleum based fluids, HW-emulsions, most synthetic hydraulic fluids and lubrication oils.

Ship classifications available upon request.

Type index:

Complete filter: (ordering example)

EDA. 633. 10VG. 30. E. P.	,
KH. OE	7 0 0 10 11
КП. ОЕ 12 13	
1 series:	
EDA = stainless steel-pressure filter	changeover.
according to ASME-code	
2 nominal size: 633	
3 filter material:	
80G, 40G, 25G. 10G stainless steel wi 25VG, 16VG, 10VG, 6VG, 3VG microg 25API, 10API microglass according to	glass
4 filter element collapse rating:	
30 = ∆p 435 PSI	
5 filter element design:	
E = single-end open S = with by-pass valve ∆p 29 PS	1
S = with by-pass value $\Delta p = 29 PS$ S1 = with by-pass value $\Delta p = 51 PS$	
6 sealing material:	
P = Nitrile (NBR)	
V = Viton (FPM)	
7 filter element specification:	
- = standard VA = stainless steel	
8 process connection:	
FS = flange SAE 3000 PSI FA1 = flange ANSI CLASS 300 PS	I
sealing surface rough grind	
FA2 = flange ANSI CLASS 300 PS	
sealing surface rough grind - FA11 = flange ANSI CLASS 150 PS	
sealing surface rough grind	1600-3600 µin
FA12 = flange ANSI CLASS 150 PS	
sealing surface rough grind	< 640 μin
9 process connection size: $A = 3^{"}$	
10 filter housing specification:	
VA = stainless steel, see sheet-no	. 67617
11 specification pressure vessel:	
IS21 = ASME VIII Div.1 with U-stam IS23 = ASME VIII Div.1 without U-s	
12 shut-off :	
-	
	or
<u>13</u> clogging indicator or clogging sens - = without	UI.

- = without E = visual-electrical, see sheet-no. 1609
- AE = visual-electrical, see sheet-no. OP = visual, see sheet-no. 1614
- OE = visual-electrical, see sheet-no. 1614
- VS5 = sensor, see sheet-no. 1641

To add an indicator/sensor to your filter, use the corresponding indicator data sheet to find the indicator details and add them to the filter assembly model code.

Filter element: (ordering example)

01NL. 630. 10VG. 30. E. P. VA

- 1 2 3 4 5 6 7
- 1 series:
- 01NL = standard filter element according to DIN 24550, T3
- 2 nominal size: 630
- 3 7 see type index-complete filter

Accessories:

- SAE-counter flanges, see sheet-no. 1652
- drain- and bleeder connection, see sheet-no. 1659
- adapter for ANSI-connection B16.5 CLASS 150/300 PSI, see sheet-no. 1658

Technical data:

operating temperature: +14°F to +212°F operating medium: mineral oil, other media on request max. operating pressure (pressure vessel): 580 PSI test pressure acc. to ASME VIII Div. 1: 1,3 x operating pressure = 754 PSI 1,5 x operating pressure = 870 PSI test pressure acc. to API 614, Chapter 1: SAE-flange 3000 PSI or ANSI-flange B16.5 CLASS 150/300 PSI connection system: housing material: stainless steel, see sheet-no. 67617 sealing material: Nitrile (NBR) or Viton (FPM), other materials on request installation position: vertical bleeder connection: NPT 1/2" and SAE 3/4" 3000 PSI drain connection dirt side: NPT 1/2" and SAE 3/4" 3000 PSI NPT 1/2" and SAE 3/4" 3000 PSI drain connection clean side: 2x 2.19 Gal. volume tank. according to B16.5 CLASS 150/300 PSI operating pressure adapter flanges:

Classified under the Pressure Equipment Directive 2014/68/EU for mineral oil (fluid group 2), Article 4, Para. 3. Classified under ATEX Directive 2014/34/EU according to specific application (see questionnaire sheet-no. 34279-4)

Pressure drop flow curves:

Filter calculation/sizing

The pressure drop of the assembly at a given flow rate Q is the sum of the housing Δp and the element Δp and is calculated as follows:

 Δp assembly = Δp housing + Δp element Δp housing = (see $\Delta p = f(Q)$ - characteristics)

 $\Delta p_{element} (PSI) = Q (GPM) x \frac{MSK}{1000} \left(\frac{PSI}{GPM}\right) x v (SUS) x \frac{\rho}{0.876} \left(\frac{kg}{dm^3}\right)$

For ease of calculation our Filter Selection tool is available online at www.eatonpowersource.com/calculators/filtration/

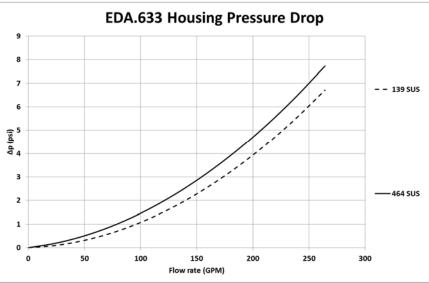
Material gradient coefficients (MSK) for filter elements

The material gradient coefficients in psi/gpm apply to mineral oil (HLP) with a density of 0.876 kg/dm³ and a kinematic viscosity of 139 SUS (30 mm²/s). The pressure drop changes proportionally to the change in kinematic viscosity and density.

EDA	VG			G			ΑΡΙ				
	3VG	6VG	10VG	16VG	25VG	10G	25G	40G	80G	10 API	25 API
633	0.534	0.371	0.237	0.207	0.141	0.2340	0.1735	0.1619	0.1109	0.121	0.056

<u>∆p=f(Q) – characteristic according ISO 3968</u>

The pressure drop characteristics apply to mineral oil (HLP) with a density of 0.876 kg/dm³. The pressure drop changes proportionally to the density.



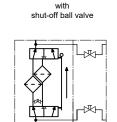
Symbols:

without indicator



with visual indicator OP





OE

1

with visual-electric indicator



with electric indicator AE 30 and AE 40



with electronic sensor VS5



with visual-electric indicator AE 50 and AE 62

> \otimes

with visual-electric indicator AE 70 and AE 80



Spare parts:

item	qty.	designation	dimension	artic	e-no.	
1	2	filter element	01NL.630			
2	4	gasket kit of changeover	3"	350658 (NBR)	350659 (FPM)	
3	2	O-ring	60 x 3.5	304377 (NBR)	304398 (FPM)	
4	4	O-ring	145.72 x 2.62	350981 (NBR)	350150 (FPM)	
5	2	O-ring	136.12 x 3.53	320162 (NBR)	320163 (FPM)	
6	4	O-ring	85 x 3.5	311309 (NBR)	317033 (FPM)	
7	6	screw plug	NPT 1⁄2"	307766		
8	1	clogging indicator, visual electric	OE	see sheet-no. 1614		
9	1	clogging indicator, visual	OP	see sheet-no. 1614		
10	1	clogging indicator, visual electric	AE	see sheet-no. 1609		
11	1	clogging sensor, elctronic	VS5	see sheet-no. 1641		

Test methods:

Filter elements are tested according to the following ISO standards:

ISO 2941 Verification of collapse/burst resistance

- ISO 2942 Verification of fabrication integrity
- ISO 2943 Verification of material compatibility with fluids
- ISO 3723 Method for end load test
- ISO 3724 Verification of flow fatigue characteristics
- ISO 3968 Evaluation of pressure drop versus flow characteristics
- ISO 16889 Multi-pass method for evaluating filtration performance

North America

44 Apple Street Tinton Falls, NJ 07724 Toll Free: 800 656-3344 (North America only) Tel: +1 732 212-4700

Europe/Africa/Middle East

Auf der Heide 2 53947 Nettersheim, Germany Tel: +49 2486 809-0

Friedensstraße 41 68804 Altlußheim, Germany Tel: +49 6205 2094-0

An den Nahewiesen 24 55450 Langenlonsheim, Germany Tel: +49 6704 204-0

China

No. 3, Lane 280, Linhong Road Changning District, 200335 Shanghai, P.R. China Tel: +86 21 5200-0099

Singapore

100G Pasir Panjang Road #07-08 Singapur 118523 Tel: +65 6825-1668

Brazil

Rua Clark, 2061 - Macuco 13279-400 - Valinhos, Brazil Tel: +55 11 3616-8400

For more information, please email us at filtration@eaton.com or visit www.eaton.com/filtration

 $\ensuremath{\mathbb{C}}$ 2019 Eaton. All rights reserved. All trademarks and registered trademarks are the property of their respective owners. All information and recommendations appearing in this brochure concerning the use of products described herein are based on tests believed to be reliable. However, it is the user's responsibility to determine the suitability for his own use of such products. Since the actual use by others is beyond our control, no guarantee, expressed or implied, is made by Eaton as to the effects of such use or the results to be obtained. Eaton assumes no liability arising out of the use by others of such products. Nor is the information herein to be construed as absolutely complete, since additional information may be necessary or desirable when particular or exceptional conditions or circumstances exist or because of applicable laws or government regulations.

